# Environmental Product Declaration

In accordance with ISO 14025 and EN 15804:2012+A2:2019 for:

## **DESSO Fuse and DESSO Fields**

from

## TARKETT



Programme:	The International EPD <sup>®</sup> System, <u>www.environdec.com</u>									
Programme operator:	EPD International AB									
EPD registration number:	S-P-08559									
Publication date:	2023-03-16									
Revision date:	2024-05-23									
Valid until:	2028-03-16									

An EPD should provide current information and may be updated if conditions change. The stated validity is therefore subject to the continued registration and publication at www.environdec.com









## **General information**

#### Programme information

Programme:	The International EPD <sup>®</sup> System						
	EPD International AB						
Address:	Box 210 60						
Address.	SE-100 31 Stockholm						
	Sweden						
Website:	www.environdec.com						
E-mail:	info@environdec.com						

CEN standard EN 15804 serves as the Core Product Category Rules (PCR)

Product category rules (PCR): PCR 2019:14 version 1.3.3 and c-PCR-004 Resilient, textile and laminate floor coverings (EN 16810)

PCR review was conducted by: The Technical Committee of the International EPD® System lead by Claudia A Peña. A full list of members available on www.environdec.com. The review panel may be contacted via info@environdec.com

Independent third-party verification of the declaration and data, according to ISO 14025:2006:

 $\Box$  EPD process certification  $\boxtimes$  EPD verification

Third party verifier: Damien Prunel from LCIE Bureau Veritas

Procedure for follow-up of data during EPD validity involves third party verifier:

 $\boxtimes$  Yes  $\Box$  No

The EPD owner has the sole ownership, liability, and responsibility for the EPD.

EPDs within the same product category but registered in different EPD programmes, or not compliant with EN 15804, may not be comparable. For two EPDs to be comparable, they must be based on the same PCR (including the same version number) or be based on fully-aligned PCRs or versions of PCRs; cover products with identical functions, technical performances and use (e.g. identical declared/functional units); have equivalent system boundaries and descriptions of data; apply equivalent data quality requirements, methods of data collection, and allocation methods; apply identical cut-off rules and impact assessment methods (including the same version of characterisation factors); have equivalent content declarations; and be valid at the time of comparison. For further information about comparability, see EN 15804 and ISO 14025.



#### **Company information**

<u>Owner of the EPD:</u> Tarkett <u>Contact:</u> Sandy Bentmim (sandy.bentmim@tarkett.com) <u>Description of the organisation:</u>

With an international coverage and a wide range of products, Tarkett has over 130 years of experience in providing integrated solutions for floorings to professionals and end users. Many of the most important architectural firms in the world and building professionals have chosen Tarkett for the value of its products and for its consultation and service abilities. Therefore, Tarkett floorings and sport surfaces are present in several prestigious architectural reference points. Tarkett offers integrated solutions for floorings, able to meet the particular needs of customers. Our wide range of designs, colours and models provides an infinite series of possibilities, contributing to create a positive environment and a better quality of life for people.

Tarkett operates with the utmost respect for the environment towards the realization of eco-friendly products.

Tarkett's commitment to the environment is woven throughout its business. Cradle-to-Cradle principles are, in fact, the basis of the design and production of every solution. Particularly, the lifecycle analysis is used to continuously improve the production process, and so the products until their use stage, disposal and recycling. The development of products that can be reused within internal production cycles, or external ones in case of other individuals, has been an integral part of the business strategy aimed at sustainability for many years. The WCM (World Class Manufacturing) management system has been developed in 2009, and it includes the environmental pillar aimed to the elimination of losses and to the growth of process efficiency.

<u>Product-related or management system-related certifications:</u> ISO 14001, ISO 45001, WCM manufacturing site

Name and location of production site(s): Dendermonde (Belgium) and Waalwijk (Netherlands)

#### **Product information**

<u>Product name:</u> DESSO Fuse, DESSO Fields <u>Product identification:</u> Carpet tiles with a 100% recyclable DESSO EcoBase®<sup>1</sup> backing and a 100% regenerated solution dyed Nylon yarn (Econyl) <u>Product description:</u> Loose-lay carpet tiles (EN 1307) with DESSO EcoBase® backing developed by Tarkett. The service lifetime recommended by Tarkett is 10 years. <u>UN CPC code:</u> 2223Z

#### LCA information

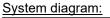
<u>Functional unit / declared unit:</u> 1m<sup>2</sup> of floor covering with a reference service life (RSL) of 1 year for specified characteristics application and use areas according to ISO 1307 and EN ISO 10874. <u>Reference service life:</u> 1 year <u>Time representativeness:</u> 2022

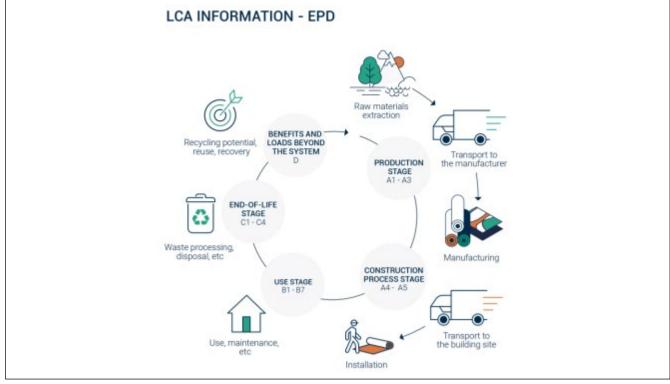
<sup>1</sup> Assured by Lloyds Register



<u>Database(s) and LCA software used:</u> Ecoinvent 3.9.1, Simapro 9.5.0.2, EN 15804 reference package based on EF 3.1

Description of system boundaries: Cradle to grave and module D (A + B + C + D)





<u>More information</u>: The products are classified in accordance with EN ISO 10874, (previously EN 685) and in reference to the FCSS (Floor Covering Standard Symbols) to be used in all professional areas which require class 33 or less.



## Modules declared, geographical scope, share of specific data (in GWP-GHG indicator) and data variation:

	Pro	duct st	age	Constr proc sta		Use stage								nd of li	Resource recovery stage		
	Raw material supply	Transport	Manufacturing	Transport	Construction installation	Use	Maintenance	Repair	Replacement	Refurbishment	Operational energy use	Operational water use	De-construction demolition	Transport	Waste processing	Disposal	Reuse-Recovery-Recycling- potential
Module	A1	A2	A3	A4	A5	B1	B2	В3	В4	B5	B6	B7	C1	C2	C3	C4	D
Modules declared	х	х	х	х	х	ND	х	ND	ND	ND	ND	ND	Х	х	Х	х	х
Geography					Europ	ean te	chnolo	gy and	proces	s cover	age						European
Specific data used	-	100%	100%	100%	100%	-	-	-	-	-	-	-	-	-	recy	% for cling cess	100% for recycling process
Variation – products		0%		-	-	-	-	-	-	-	-	-	-	-	-	-	-
Variation – sites		0%		-	-	-	-	-	-	-	-	-	-	-	-	-	-



## **Content information**

Characteristics	Yarn Weight [kg/m <sup>2</sup> ]	Product Weight [kg/m²]	Product Thickness [mm]
Fuse	7 205 04	4.405.00	
Fields	7.30E-01	4.10E+00	6.50E+00

Chemical composition for above mentioned products are presented in the following table:

Product	Weig	ht [%]	Post-consumer	Renewable
components	Fuse	Fields	material, weight-%	material, weight-%
Non-woven (PET/PP)	:	3	0	0
Yarn PA6 (100% recycled)*	1	8	50	0
SBR-compound	(	6	0	0
Aluminium trihydrate	1	5	0	0
Primary chalk	4	4	0	0
Glass scrim		1	0	0
EcoBase (w. recycled chalk)**	5	3	0	9
Packaging materials	Weig	ht, kg	Weight-% (vers	sus the product)
Cardboard box	1.09	E-01	:	3
Wooden pallet	1.00	E-01	:	2

\* The yarn is manufactured from 50% pre-consumer and 50% post-consumer materials. The environmental impact of the yarn is based on the EPD-S-P-08203 compliant to EN 15804+A2.

\*\* EcoBase contains up to 82% pre-consumer recycled chalk

#### **Material Health**

DESSO Fuse and DESSO Fields are C2C-Silver certified.

Raw materials are assessed against 'Material Health' criteria as defined by the C2C product certification standard v3.1 and the C2C Material Health Assessment methodology (see <u>www.c2ccertified.org</u>).



#### **Recycled content (third-party verified)**

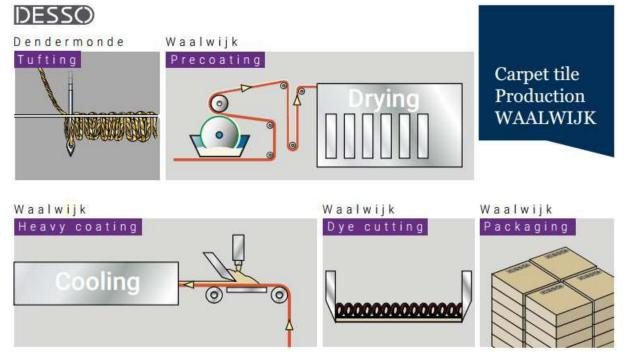
DESSO Fuse and DESSO Fields contains 66.6% recycled and bio-based content<sup>2</sup>. The products are delivered with the Cradle to Cradle® Gold-certified DESSO EcoBase® backing, which is 100% recyclable<sup>3</sup> and designed with 100% positively defined<sup>4</sup> ingredients. This includes chalk upcycled from the Dutch drinking water industry and pine rosin, a by-product of the Scandinavian paper industry.

The products are made with ECONYL yarn which is a 100% regenerated nylon upcycled from postconsumer carpet yarn and discarded fishing nets.

## **Product manufacturing**

#### **Production process**

The production of carpet tiles is presented in the following figure:



#### Renewable energy

Our carpet tiles are produced with energy from 100% renewable sources. The electricity is coming from renewable sources with Guarantees of Origin<sup>5</sup>.

<sup>3</sup> Assured by Lloyds Register

<sup>&</sup>lt;sup>2</sup> This includes 5% bio-based content based on the total product weight. The recycled content is assured by Lloyds

<sup>&</sup>lt;sup>4</sup> Positively defined means all ingredients have been assessed as either Green (optimal) or Yellow (tolerable) according to the Cradle to Cradle® assessment criteria. As described in Cradle to Cradle® Certified Product Standard Version 3.1

<sup>&</sup>lt;sup>5</sup> A mix of mainly wind and a small part of solar and hydro energy reflecting 0.04kgCO2eq/kWh



#### **Production waste**

Waste type	Fuse	Fields
Non-hazardous waste to incineration in the cement industry [kg/m²]	2.2	29E-01
Non-hazardous wastewater to external treatment [kg/m²]	2.6	33E-02

## **Delivery and installation**

#### Delivery

The average distribution distance between the factories and the installation site is presented in the following table. The distribution is made by truck.

	Fuse	Fields
Average distance of delivery [km]	7.00	E+02

#### Installation

Carpet flooring do not use any electric tools for their installation. If a cut is necessary, it could be done with a manual tool.

#### Waste

During the installation approximately 3% of the flooring is lost as off-cuts. All flooring losses are sent to incineration.

#### Packaging

50% of the packaging materials goes to incineration and 50% goes to landfill except for wooden pallet which are recycled.

## **Use Stage**

#### **Reference Service Life (RSL)**

For this product, the stated RSL is 1 year. It should be noted, however, that the service life of a carpet flooring may vary depending on the amount and nature of floor traffic and the type and frequency of maintenance. The manufacturer has provided this service life on the basis of his experience of flooring manufacture and supply. This RSL is applicable as long as the product use complies with that defined by ISO 14041 and ISO 10874 in accordance with the product's classification. The service lifetime recommended by Tarkett is 10 years.



#### **Cleaning and maintenance**

The maintenance step concerns the cleaning of the floor. Tarkett has provided the recommended maintenance routine for the product throughout the reference life. Water, detergent and electricity consumption of the cleaning machine are considered in the LCA study:

- Common maintenance: 2 times / week
- Periodical maintenance: 2 times / year

Description	Amount	Unit
Electricity consumption	4.42E-01	kWh/year/m²
Water consumption	5.70E-02	L/year/m²
Detergent consumption	3.00E-03	L/year/m²

#### Prevention of structural damage

To avoid excessive wear, usage should be restricted to the stated areas of application as outlined by the norm ISO 10874.

## End of Life

Our circular approach to carpet tiles enables us to reduce the emission of greenhouse gases like carbon dioxide, a major contributor to global warming. Tarkett has implemented a take-back and recycling program called ReStart<sup>6</sup>. Via Tarkett's Sales Network and with the help of logistic partners, post-use carpet tiles are collected and returned to Tarkett's carpet recycling centre in Waalwijk, the Netherlands<sup>7</sup>. DESSO's EcoBase products have been designed with disassembly and recycling in mind, which allows for recovery of yarn and backing materials in a closed-cycle and without loss of quality. The recycling process<sup>8</sup> is developed by Tarkett and unique in the market.

The only carpet tile manufacturer with a closed-loop recycling system, we limit the use of virgin raw materials for new products, and avoid common, carbon-emitting options such as incineration and the landfill at product end-of-life.

#### Transport

Carpets are recycled in the same factory where they are produced. So, the distance of transport between installation sites and recycling site is the same as for the module A4 (average delivery distance to customer).

	Fuse	Fields
Transport distance to Tarkett's carpet recycling centre [km]	7.00	E+02

#### Waste processing

<sup>&</sup>lt;sup>6</sup> https://professionals.tarkett.com/en\_EU/node/restart-recycling-take-back-programme-9721

<sup>&</sup>lt;sup>7</sup> https://professionals.tarkett.com/en\_EU/node/recycling-carpet-tile-materials-closing-loop-10207

<sup>&</sup>lt;sup>8</sup> Recyclability has been verified by Lloyds Register.



Basically, the process separates yarn and EcoBase® backing and makes these main material streams available for the next carpet cycle, without loss of value and/or material properties (closed-loop recycling).

A small rest stream (mainly tuft cloth and SBR-compound) cannot be reused yet at the desired quality level. At this moment in time those streams will be considered as fuels and raw material (chalk and ATH) for the cement industry, until other outlets will be found.

## **Resource recovery**

Module D has been considered for this study in order to evaluate the possible environmental benefits obtainable through the re-use of secondary materials in other production cycles. Particularly, the module clearly describes the benefits and the environmental charges deriving from reusable products exiting from the system, such as secondary materials or secondary fuels.

Three outlets have been considered:

- Yarn
- DESSO EcoBase® backing
- Others compounds

PA6 yarn will be sent back to Tarkett's yarn supplier Aquafil for depolymerization and reuse in new carpet yarns. This post-use material stream can be used for 100% and without quality loss for the production of new carpet yarns.

DESSO EcoBase® backing is 100% recyclable in Tarkett's own production process. Post-use material can be directly recovered in Tarkett's production for the same purpose and avoids the production and use of primary material.

A small rest fraction is recycled in the cement industry. The chalk and ATH content substitutes primary chalk, which is a raw material for the production of cement. Organic residues substitute primary fuel for processing.

## Interpretation of results

The environmental impact of DESSO EcoBase products should be considered over the whole life cycle and beyond, including all module A-D. DESSO EcoBase consists of a novel recipe, specially designed to enable post-consumer recycling on a high level, which means, for the same purpose and without quality loss.

The original EcoBase backing was introduced in 2010. Because of the relatively long service life-time (10 years), the majority of current products are still in their first cycle, meaning that recycled content is still very minimal and not included in the calculations.



## **Environmental Information**

#### Potential environmental impact

Indicator	Unit	A1-A3	A4	A5	B1	B2	B3	B4	B5	B6	87	C1	C2	C3	C4	D
GWP-total	kg CO2 eq	3.92E+00	1.35E-01	3.98E-01	0.00E+00	1.64E-01	0.00E+00	0.00E+00	0.00E+00	0.00E+00	0.00E+00	0.00E+00	1.35E-01	7.09E-01	8.07E-01	-5.55E+0
GWP-fossil	kg CO2 eq	4.42E+00	1.35E-01	2.99E-01	0.00E+00	1.62E-01	0.00E+00	0.00E+00	0.00E+00	0.00E+00	0.00E+00	0.00E+00	1.35E-01	1.26E-01	8.07E-01	-5.57E+0
GWP- biogenic	kg CO2 eq	-5.15E-01	5.50E-05	9.87E-02	0.00E+00	1.14E-03	0.00E+00	0.00E+00	0.00E+00	0.00E+00	0.00E+00	0.00E+00	5.51E-05	5.83E-01	6.65E-05	2.22E-02
GWP- Luluc	kg CO2 eq	7.82E-03	6.45E-05	2.44E-04	0.00E+00	6.33E-04	0.00E+00	0.00E+00	0.00E+00	0.00E+00	0.00E+00	0.00E+00	6.45E-05	1.51E-04	6.15E-06	-4.57E-03
AP	kg CFC11 eq	1.25E-06	2.86E-09	3.81E-08	0.00E+00	2.93E-09	0.00E+00	0.00E+00	0.00E+00	0.00E+00	0.00E+00	0.00E+00	2.87E-09	3.39E-09	8.29E-10	-2.38E-08
ODP	mol H+ eq	2.08E-02	4.23E-04	7.13E-04	0.00E+00	8.06E-04	0.00E+00	0.00E+00	0.00E+00	0.00E+00	0.00E+00	0.00E+00	4.30E-04	9.65E-04	1.84E-04	-1.15E-02
EP- freshwater	kg P eq	9.89E-04	9.22E-06	3.17E-05	0.00E+00	1.44E-04	0.00E+00	0.00E+00	0.00E+00	0.00E+00	0.00E+00	0.00E+00	9.22E-06	6.65E-05	2.41E-06	-5.15E-04
EP-marine	kg N eq	5.44E-03	1.44E-04	2.98E-04	0.00E+00	1.48E-04	0.00E+00	0.00E+00	0.00E+00	0.00E+00	0.00E+00	0.00E+00	1.48E-04	1.58E-04	1.05E-04	-1.23E-03
P-terrestrial	mol N eq	5.00E-02	1.52E-03	1.85E-03	0.00E+00	1.28E-03	0.00E+00	0.00E+00	0.00E+00	0.00E+00	0.00E+00	0.00E+00	1.56E-03	1.66E-03	8.95E-04	-1.78E-02
POCP	kg NMVOC eq	1.64E-02	6.32E-04	6.32E-04	0.00E+00	4.10E-04	0.00E+00	0.00E+00	0.00E+00	0.00E+00	0.00E+00	0.00E+00	6.42E-04	5.46E-04	2.25E-04	-8.67E-03
ADP- ninerals&met als*	kg Sb eq	2.35E-05	4.24E-07	7.50E-07	0.00E+00	3.35E-07	0.00E+00	0.00E+00	0.00E+00	0.00E+00	0.00E+00	0.00E+00	4.24E-07	6.51E-06	3.89E-08	-9.97E-06
ADP-fossil*	MJ	7.92E+01	1.86E+00	2.59E+00	0.00E+00	3.71E+00	0.00E+00	0.00E+00	0.00E+00	0.00E+00	0.00E+00	0.00E+00	1.87E+00	1.18E+00	1.49E-01	-1.25E+0
WDP	m3 depriv.	5.09E+00	7.44E-03	1.61E-01	0.00E+00	3.99E-02	0.00E+00	0.00E+00	0.00E+00	0.00E+00	0.00E+00	0.00E+00	7.45E-03	3.52E-02	3.65E-02	5.80E+00

Acronyms AP = Acidification potential, Accumulated Exceedance; EP-freshwater = Eutrophication potential, fraction of nutrients reaching freshwater end compartment; EP-marine = Eutrophication potential, fraction of nutrients reaching marine end compartment; EP-terrestrial = Eutrophication potential, Accumulated Exceedance; POCP = Formation potential of tropospheric ozone; ADP-minerais&metals = Abiotic depletion potential for non-fossil resources; ADP-fossil = Abiotic depletion for fossil resources potential; WDP = Water (user) deprivation potential, deprivation-weighted water consumption

\* Disclaimer: The results of this environmental impact indicator shall be used with care as the uncertainties of these results are high or as there is limited experience with the indicator.

#### Use of resources

	Results per functional or declared unit - (End of Life -> Recycling)															
Indicator	Unit	A1-A3	A4	A5	B1	B2	B3	B4	B5	B6	B7	C1	C2	C3	C4	D
PERE	MJ, net CV	4.34E+01	2.90E-02	2.89E+00	0.00E+00	6.87E-01	0.00E+00	0.00E+00	0.00E+00	0.00E+00	0.00E+00	0.00E+00	2.90E-02	1.81E+01	6.10E-03	1.86E+01
PERM	MJ, net CV	3.60E+00	0.00E+00	-1.47E+00	0.00E+00	4.50E-03	0.00E+00	0.00E+00	0.00E+00	0.00E+00						
PERT	MJ, net CV	4.70E+01	2.90E-02	1.42E+00	0.00E+00	6.87E-01	0.00E+00	0.00E+00	0.00E+00	0.00E+00	0.00E+00	0.00E+00	2.90E-02	1.81E+01	6.10E-03	1.86E+01
PENRE	MJ, net CV	5.40E+01	1.86E+00	1.83E+00	0.00E+00	3.64E+00	0.00E+00	0.00E+00	0.00E+00	0.00E+00	0.00E+00	0.00E+00	1.87E+00	1.18E+00	1.49E-01	-1.08E+02
PENRM	MJ, net CV	4.88E+01	0.00E+00	1.46E+00	0.00E+00	2.53E-02	0.00E+00	0.00E+00	0.00E+00	2.00E+01						
PENRT	MJ, net CV	1.03E+02	1.86E+00	3.29E+00	0.00E+00	3.64E+00	0.00E+00	0.00E+00	0.00E+00	0.00E+00	0.00E+00	0.00E+00	1.87E+00	1.18E+00	1.49E-01	-8.81E+01
SM	kg	0.00E+00	0.00E+00	0.00E+00	0.00E+00	0.00E+00	0.00E+00	0.00E+00	0.00E+00	0.00E+00	0.00E+00	0.00E+00	0.00E+00	0.00E+00	0.00E+00	0.00E+00
RSF	MJ, net CV	0.00E+00	0.00E+00	0.00E+00	0.00E+00	0.00E+00	0.00E+00	0.00E+00	0.00E+00	0.00E+00	0.00E+00	0.00E+00	0.00E+00	0.00E+00	0.00E+00	-9.78E-25
NRSF	MJ, net CV	0.00E+00	0.00E+00	0.00E+00	0.00E+00	0.00E+00	0.00E+00	0.00E+00	0.00E+00	0.00E+00	0.00E+00	0.00E+00	0.00E+00	0.00E+00	0.00E+00	-1.15E-23
FW	m3	-1.09E-01	-8.88E-04	-3.47E-03	0.00E+00	-2.24E-02	0.00E+00	0.00E+00	0.00E+00	0.00E+00	0.00E+00	0.00E+00	-8.89E-04	-1.83E-03	-1.00E-04	1.99E-01

PERE = Use of renewable primary energy excluding renewable primary energy resources used as raw materials; PERM = Use of renewable primary energy resources used as raw materials; PERM = Use of non-renewable primary energy resources used as raw materials; PERM = Use of non-renewable primary energy resources used as raw materials; PERM = Use of non-renewable primary energy resources used as raw materials; PERM = Use of non-renewable primary energy resources used as raw materials; PERM = Use of non-renewable primary energy resources used as raw materials; PERM = Use of non-renewable primary energy resources used as raw materials; PERM = Use of non-renewable primary energy resources used as raw materials; PERM = Use of non-renewable primary energy resources used as raw materials; PERM = Use of non-renewable primary energy resources used as raw materials; PERM = Use of non-renewable primary energy resources used as raw materials; PERM = Use of non-renewable primary energy resources used as raw materials; PERM = Use of non-renewable primary energy resources used as raw material; PERM = Use of non-renewable primary energy resources used as raw material; PERM = Use of non-renewable primary energy resources used as raw material; PERM = Use of non-renewable primary energy resources used as raw material; PERM = Use of non-renewable primary energy resources used as raw material; PERM = Use of non-renewable primary energy resources used as raw material; PERM = Use of non-renewable primary energy resources used as raw material; PERM = Use of non-renewable primary energy resources used as raw material; PERM = Use of non-renewable primary energy resources used as raw material; PERM = Use of non-renewable primary energy resources used as raw material; PERM = Use of non-renewable primary energy resources used as raw material; PERM = Use of non-renewable primary energy resources used as raw material; PERM = Use of non-renewable primary energy resources used as raw material; PERM = Use of non-renewable primary energy resources use

#### Waste production and output flows

						Results per f	functional or	declared uni	t - (End of Life	e -> Recycling	3)					
Indicator	Unit	A1-A3	A4	A5	B1	B2	<b>B</b> 3	B4	B5	B6	B7	C1	C2	C3	C4	D
Hazardous waste disposed	kg	6.00E-01	1.78E-03	2.21E-02	0.00E+00	3.20E-03	0.00E+00	0.00E+00	0.00E+00	0.00E+00	0.00E+00	0.00E+00	1.78E-03	2.02E-02	1.93E-02	-4.03E-01
Non- hazardous waste disposed	kg	1.61E+00	1.06E-01	1.92E-01	0.00E+00	4.32E-02	0.00E+00	0.00E+00	0.00E+00	0.00E+00	0.00E+00	0.00E+00	1.06E-01	3.19E-01	7.43E-03	-3.71E-01
Radioactive waste disposed	kg	1.76E-04	6.06E-07	5.46E-06	0.00E+00	2.59E-05	0.00E+00	0.00E+00	0.00E+00	0.00E+00	0.00E+00	0.00E+00	6.07E-07	1.17E-06	7.55E-08	-7.54E-04
Components for re-use	kg	0.00E+00	0.00E+00	0.00E+00	0.00E+00	0.00E+00	0.00E+00	0.00E+00	0.00E+00	0.00E+00	0.00E+00	0.00E+00	0.00E+00	0.00E+00	0.00E+00	0.00E+00
Material for recycling	kg	3.67E-01	0.00E+00	1.11E-01	0.00E+00	0.00E+00	0.00E+00	0.00E+00	0.00E+00	0.00E+00	0.00E+00	0.00E+00	0.00E+00	3.00E+00	7.73E-01	2.53E-01
Materials for energy recovery	kg	8.34E-02	0.00E+00	1.26E-01	0.00E+00	0.00E+00	0.00E+00	0.00E+00	0.00E+00	0.00E+00	0.00E+00	0.00E+00	0.00E+00	0.00E+00	3.39E-01	0.00E+00
Exported energy, electricity	MJ	2.26E+00	0.00E+00	6.79E-02	0.00E+00	0.00E+00	0.00E+00	0.00E+00	0.00E+00	0.00E+00	0.00E+00	0.00E+00	0.00E+00	0.00E+00	0.00E+00	3.99E+00
Exported energy, thermal	MJ	0.00E+00	0.00E+00	0.00E+00	0.00E+00	0.00E+00	0.00E+00	0.00E+00	0.00E+00	0.00E+00	0.00E+00	0.00E+00	0.00E+00	0.00E+00	0.00E+00	4.63E-01



#### Information on biogenic carbon content

Results per functional or declared unit								
BIOGENIC CARBON CONTENT	l la it	QUANTITY						
BIOGENIC CARBON CONTENT	Unit	Fuse	Fields					
Biogenic carbon content in product	kg C	1.46E-01						
Biogenic carbon content in packaging	kg C	1.09	E-03					

Note: 1 kg biogenic carbon is equivalent to 44/12 kg CO<sub>2</sub>.

#### Additional mandatory and voluntary impact category indicators

Indicator	Unit	A1-A3	A4	A5	B1	B2	<b>B</b> 3	B4	B5	B6	B7	C1	C2	C3	C4	D
GWP-GHG	ka CO2 ea	4.43E+00	1.35E-01	3.00E-01	0.00E+00	1.63E-01	0.00E+00	0.00E+00	0.00E+00	0.00E+00	0.00E+00	0.00E+00	1.35E-01	1.26E-01	8.07E-01	-5.57E+00

This indicator accounts for all greenhouse gases except biogenic carbon dioxide uptake and emissions and biogenic carbon stored in the product. As such, the indicator is identical to GWP-total except that the CF for biogenic CO2 is set to zero.

### **Differences compared to previous EPD**

Data from an improved EcoBase backing have been integrated in the calculations. This improvement means the replacement of a fossil-based ingredient for a bio-based ingredient. Also, production data from a more recent year (2022) has been integrated in the calculations.

### References

General Programme Instructions of the International EPD<sup>®</sup> System. Version 4.0. PCR 2019:14. Version 1.3.3 c-PCR-004 Resilient, textile and laminate floor coverings (EN 16810).

